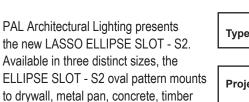




2.365" Wide X 3.937" High

## ELLIPSE SLOT -S2 (DIRECT) **OVAL PATTERNS**



At 2.365" in width, the LASSO ELLIPSE SLOT - S2 is a sleek, compact form that creates a minimal spatial footprint, while at the same time creating a striking architectural statement.



Type:

**Project Name:** 

Catalog Number:

**Color Temperatures/CRI** 

Medium Output.

can be accessed by visiting:

Warranty

LED light sources are available for the following

Tunable White: Variable CCT range from 2700K

RGBW: (Red, Green, Blue, White) color-changing

logic module is rated at 90+ CRI and is

Contact factory for available custom outputs.

available in standard High Output and

thru 6500K.

Color Rendering Index (CRI): Standard: 90

10-year limited warranty. No other warranty is

https://pal-lighting.com/company/warranty

expressed or implied. Complete warranty terms

Co-ordinated Color Temperatures (CCT): Standard: 3000K, 3500K, 4000K, & 5000K



RGBW

Available

Year

imited Warrant

## **SPECIFICATIONS**

and T-Bar grid ceilings.

### Housing

Constructed of extruded aluminum and available in three standard elliptical-shape pattern sizes. \*See dimensions at left.

## Lens/Diffusers

(FAL) Frosted acrylic snap-in lens, with magnetic retention location locks.

(PL) Heavy-duty polycarbonate snap-in lens, with magnetic retention location locks. Lens is IK08 rated for impacts.

### Gear Tray/LED Module

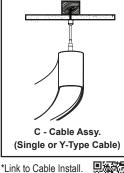
Removeable gear tray is constructed of solid aluminum, has LED module attached and is designed for quick and simple 'single person' installation or removal.

### Certifications

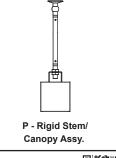
Fixtures are UL listed for use in 'Dry or Damp Applications'. Fixtures are CE listed for the European market. Fixtures also carry an EMC rating (electromagnetic compatibility).

### Mounting

Instructions

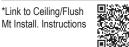


CASAMBI



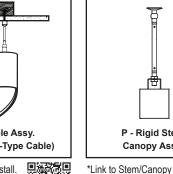
Installation Instructions 前頭調道

J - Ceiling/Flush Mount





4830 Timber Creek Dr. Houston, TX 77017 pal-lighting.com





ELLIPSE SLOT - S2 (DIRECT) OVAL PATTERNS



## **ORDERING GUIDE**

LES2-D	– –	_	90 -	-	
Series	Outputs	Color Temp. (CCT)	Color Render	Oval Patterns	Mounting
LES2-D LASSO ELLIPSE SLOT - S2 (DIRECT)	HO High Output 875 Lms/Ft MO Medium Output 475 Lms/Ft CO **Custom Output	Standard:   K30 3000 Kelvin   K35 3500 Kelvin   K40 4000 Kelvin   K50 5000 Kelvin   Optional: 700K thru 6500K (Tunable White)   RGBW Red/Green/Blue/White (Color Changing)	90 90 CRI	4356 43" X 56" Dimension   5278 52" X 78" Dimension   7588 75" X 88" Dimension	C Cable Assy - Single Cable CY Cable Assy - Y-Type Split Cable P Rigid Stem/Canopy Assy J Ceiling/Flush Mount
Lenses / Diffusers   FAL Frosted Acrylic Len   PL Polycarbonate Lens	Voltaga	Divers - Dimming DIM10 Dimming 100% to 10% DIM5 Dimming 100% to 5% DIM1 Dimming 100% to 1% DIM0 Dimming 100% to 0%	TW DALI Color RGBW DMX (	unable White / RGBW protocol driver - Tunable White Tuning protocol driver - RGBW Green/Blue/White Color Tuning	Sensor Options OCC Occupancy/Motion Sensor DS Daylight/Photocell Sensor

	-	-		
Em	ergency Options	C	ontrol Options	
EBPH	Emergency Battery Pack	0-10V	0-10V protocol	
			DALL protocol (TW)	

DALI	DALI protocol (TW)
DMX	DMX protocol (RGBW)
CASAMBI	Casambi Protocol Wireless
	Control System

#### Notes:

- 1. All fixtures are factory pre-wired for a single circuit.
- 90+ CRI standard power supply (driver) is UL recognized, and is available with 0-10V dimming capability as well as 120 thru 277 universal voltage.
- Tunable White power supply (driver) is UL recognized, and is compatible with DALI control protocols.
- 4. RGBW power supply (driver) is UL recognized, and is compatible with DMX control protocols.
- 5. LASSO ELLIPSE SLOT S2 oval fixture patterns are IP20 rated for indoor use only.





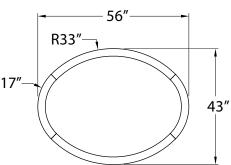


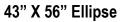


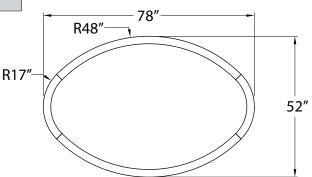
## ELLIPSE SLOT - S2 OVAL PATTERNS Standard Dimension Options

## DATA TABLE

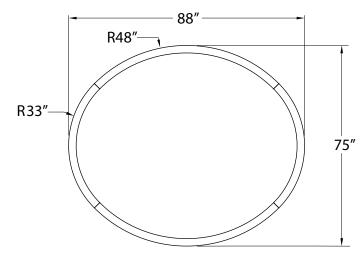
Optic Module LED Engine	Optimized	CRI	90+	
		Lumen Maintenance	82,000 Hours	
Warranty		10 years		
Dimensions		Profile size: 2.365" W X 3.937" H - Overall Patterns: See dimensions at right.		
Weight		Ellipse 43" X 56" Pattern: 22.92 lbs. / Ellipse 52" X 78" Pattern: 33.2 lbs. / Ellipse 75" X 88" Pattern: 37.91 lbs.		
IP Rating		IP20 (dry indoor application only)		
Compatible ceiling		Suitable for drywall ceilings, metal pan, concrete, timber & T-Bar Grid ceilings		
Mounting		Single drop & Y-Type Cables, Rigid Stem, Surface/Ceiling Mount		







52" X 78" Ellipse



75" X 88" Ellipse






# ELLIPSE SLOT - S2 OVAL PATTERNS Fully Adjustable

## **Cable/Rollerball Suspension**

A smart suspension system that can be mounted on any ceiling surface, whether flat or sloped.



Custom rollerball cable barrel allows fixture to hang plumb, even on sloped surfaces.



Adjustable cable barrel allows for suspension adjustment up or down.